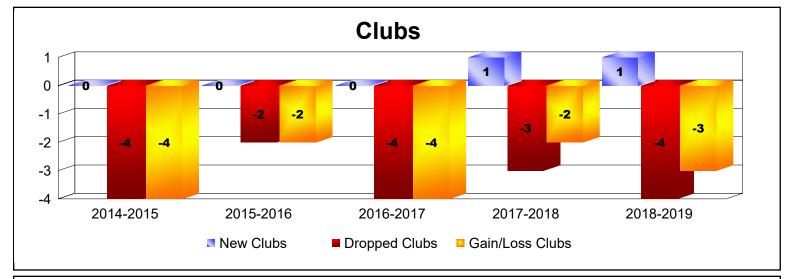
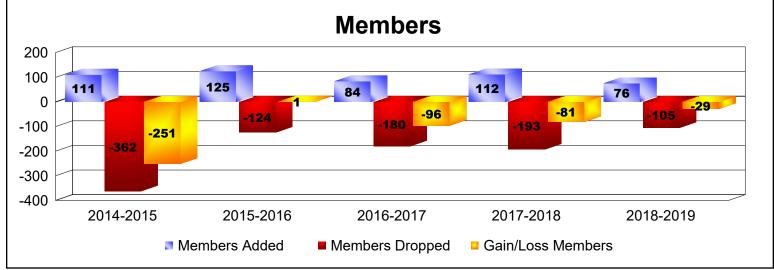
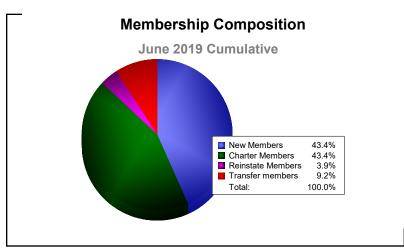
District 118 T

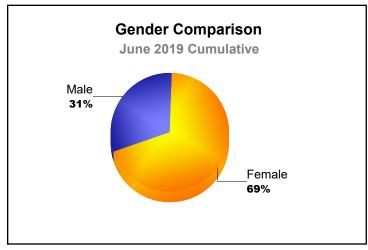
As of June 2019 Cumulative

Year	New Clubs	Dropped Clubs	Gain/ Loss Clubs	New Members	Charter Members	Reinstate Members	Transfer Members	Total Member Added	Total Members Dropped	Gain/ Loss Members
2014-2015	0	-4	-4	69	14	9	19	111	-362	-251
2015-2016	0	-2	-2	111	6	3	5	125	-124	1
2016-2017	0	-4	-4	67	5	1	11	84	-180	-96
2017-2018	1	-3	-2	79	23	0	10	112	-193	-81
2018-2019	1	-4	-3	33	33	3	7	76	-105	-29
Average	0	-3	-3	72	16	3	10	102	-193	-91









MBR0065 Page 1 of 1 10/23/2019 1:29:17PM